### VBA Programmer

OVER 4 YEARS OF EXPERIENCE IN THE FIELD OF PROCESS AUTOMATION

#### CONTENTS

- ► EXPERIENCE *SLIDE 3*
- ▶ PROJECTS SLIDE 4
- ► EXAMPLE 1 (LIVE Stock Data Capture) SLIDES 5-7
- ► EXAMPLE 2 (Data Formatting) SLIDE 8-10
- ► EXAMPLE 3 (Data Capture from Huge database) SLIDE 11-13

#### EXPERIENCE

- ▶ I am a VBA programmer with over 2 years of experience in process automation using VBA and Python Scripting
- While we take care of the boring repetitive tasks through VBA automation, you can concentrate on other productive tasks
- Save up to 95% time and reduce errors that may occur during manual tasks
- ► Get 100% Accurate Results

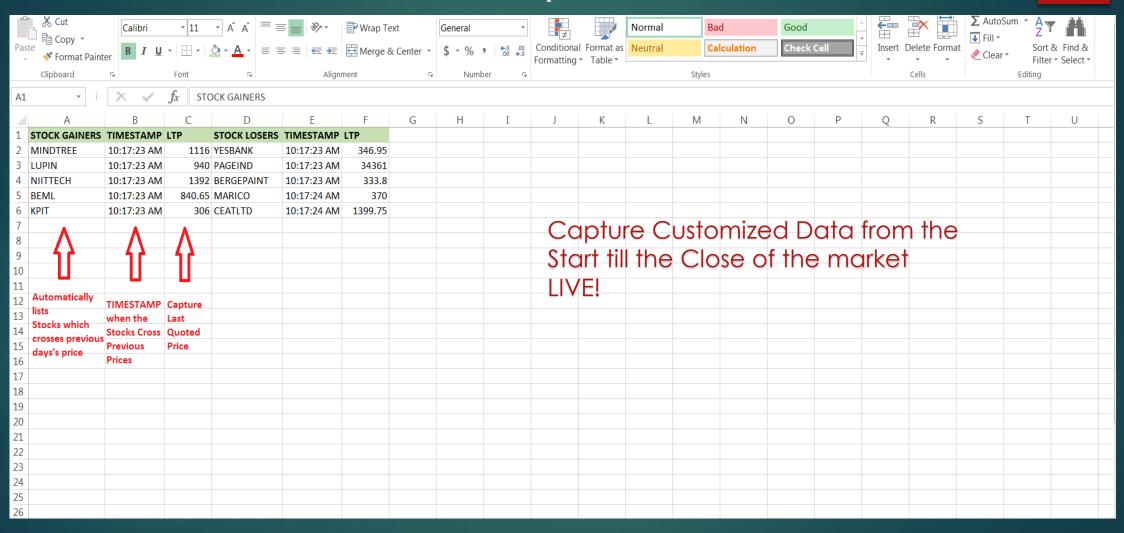
#### **PROJECTS**

- ▶ LIVE Data Analysis and Capture of Stock Market data
- Data Formatting (From a RAW downloaded or extracted data into a meaningful format)
- Automated Reports Generation (By linking to various other Databases)
- Automated Web Entry and bulk File Uploads to websites
- Outlook Automation to send and manage bulk e-mails and Many More

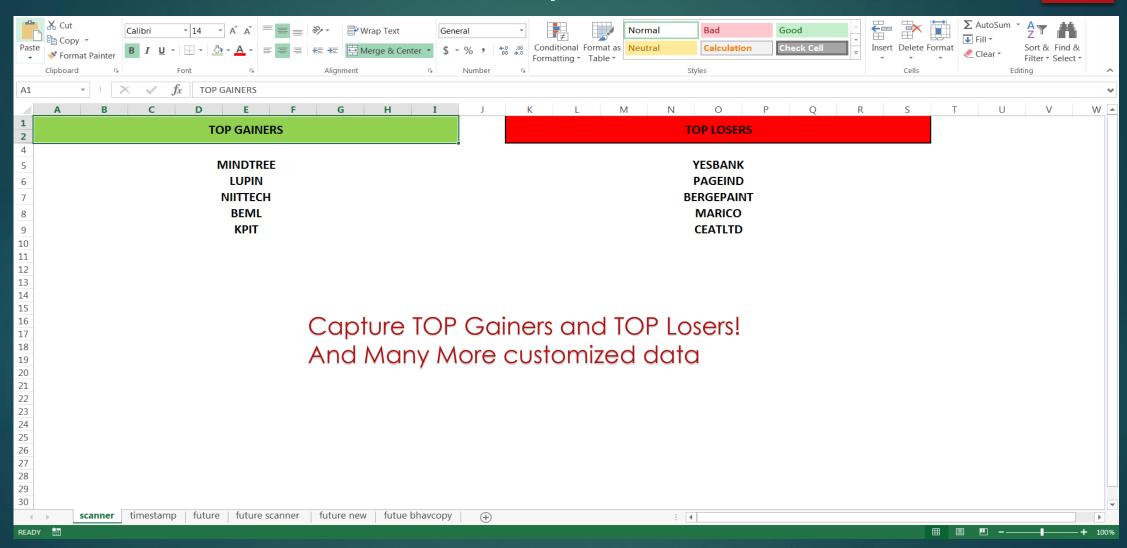
# EXAMPLE 1

LIVE Stock Data Capture

#### LIVE Stock Data Capture



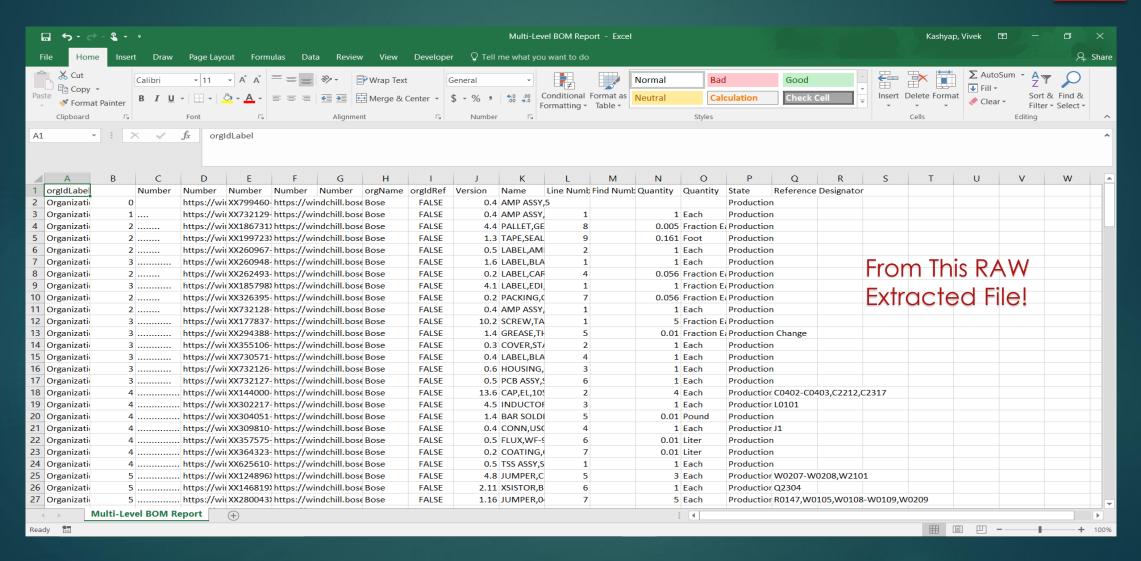
#### LIVE Stock Data Capture



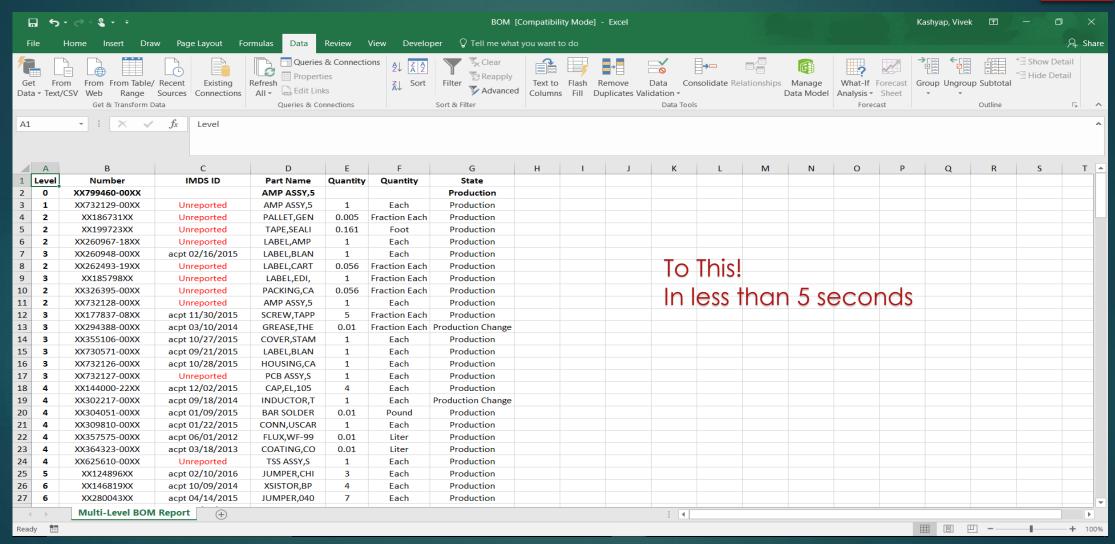
# EXAMPLE 2

Data Formatting

### Data Formatting



### Data Formatting



## EXAMPLE 3

Customized Data Capture (Huge Data)

### Data Capture

#### **Customized Data Capture**

	Α	В	С	D	E	F	G	Н	I	J	K	L	М	N	0	Р	Q	R	S	Т
1					CE								PE							
	SYMBOL		Corrensponding	Corrensponding																
2		Max in Column N	Value in Column K	Value in Column D	Min in Column N	K	D	Sum N	Max M	K	Sum M	Max N	K	D	Min N	K	D	Sum N	Max M	K S
3	BANKNIFT	965340	1791715	25700	-200940	259830	25500	6399700	1804080	1818072	14714960	549140	1876693	25500	-310720	2157747	25700	1857800	1508500	1876693 12
-	NIFTY	604125	98856	10700	-97500	44378	10500	2132850	2762550	66537	43038025	300750	23970	9800	-160875	5182	9300	1476975	4988625	45807 66
5	NIFTYIT	0	0	12200	0	0	12200	0	100	0	250	0	0	12200	0	0	12200	0	100	0
	NIFTYMID:	0	0	3200	0	0	3200	0	0	0	0	0	0	3200	0	0	3200	0	0	0
7	ACC	10800	96	1460	-800	6	1520	23200	60400	317	196400	1600	42	1440	-2000	48	1400	1600	66800	5
	ADANIENT	256000	212	170	-92000	105	190	136000	1180000	105		24000	23	140	-20000	23	170	52000	532000	110 2
_	ADANIPOR	50000	207	340	-92500	211	330	55000	297500	87	1777500	10000	24	310	-35000	114	300	-32500	262500	114 1
	ADANIPOV	100000	42	55	-20000	2	56	220000	3020000	25	7080000	240000	24	40	-40000	2	37.5	400000	2500000	24 16
11	AJANTPHA	2000	5	1040	-500	3	1140	4500	16500	5	43500	2000	7	1040	0	0	780	5000	16000	2
12	ALBK	33000	6	50	-22000	28	45	0	605000	28	2497000	33000	3	46	-132000	33	40	-99000	539000	33 2
13	AMARAJAE	2800	12	860	-9100	38	820	-5600	48300	50	168700	4200	8	720	0	0	520	4900	33600	6
14	AMBUJACI	17500	85	220	-40000	65	215	-50000	427500	85	2017500	17500	56	200	-47500	86	205	-72500	235000	56 1
15	APOLLOHO	3000	78	1200	-5000	23	1160	2500	33500	78	99500	5000	66	1100	-12000	49	1080	-4500	13000	66
16	APOLLOTY	39000	25	250	-54000	177	220	3000	363000	25	1770000	9000	14	195	-195000	112	220	-189000	639000	66 2
17	ARVIND	116000	275	340	-32000	46	370	228000	678000	209	3620000	4000	6	280	-30000	119	320	-72000	284000	161 1
18	ASHOKLEY	96000	32	150	-116000	836	120	132000	2356000	564	11820000	64000	240	110	-140000	367	115	-80000	1272000	76 6
19	ASIANPAIN	8400	28	1400	-3000	10	1220	34800	114600	157	557400	3000	29	1180	-9000	67	1160	-18600	99000	147
20	AUROPHA	24000	360	840	-11000	11	740	43000	310000	558	1591000	19000	204	780	-6000	183	760	23000	184000	42 1
21	AXISBANK	372000	1142	600	-56400	131	720	1302000	1598400	1142	10779600	300000	3148	600	-79200	581	550	132000	1942800	182 8
22	BAJAJ-AUT	5000	63	3000	-3000	54	2900	2250	64750	63	355750	2250	174	2650	-2750	147	2500	750	110250	0
23	BAJAJFINS	1250	12	6200	-1125	43	5800	-625	9500	44	50625	625	10	5000	-875	12	5400	250	9125	10
24	BAJFINAN	79000	703	2600	-4000	72	2300	95000	320250	1099	1532000	2250	200	2350	-5250	128	2000	-9250	331000	128 1
25	BALKRISIN	214400	694	1000	-11200	226	1150	668800	216800	694	1053600	84800	639	900	-6400	16	1140	172000	100000	639
26	BANKBARG	112000	563	115	-72000	252	130	-12000	4220000	581	18980000	40000	397	110	-312000	395	100	-608000	1976000	395 11
27	BANKINDI	276000	162	90	-6000	2	82.5	522000	1440000	162	5358000	30000	37	85	-12000	2	60	24000	552000	22 2
28	BATAINDIA	63800	721	1100	-19800	301	1060	61050	165550	721	947100	9350	106	960	-4950	132	980	17600	75900	85
20	DEL	450400	F4	440	0000	2	OF.	460200	2020400	474	0220050	FAAFO	74	00	20700		75	20500	777450	74 0

### Data Capture

A	В	С	D E	F	G	Н	I	J	K	L	M	N	0	Р	Q	R	S	T	U	V	W
45203 OPTSTK	ZEEL	31-Jan-19	370 PE	0	0	0	7.5	4.3	0	0	0	(	0 6-Nov-18		-						
45204 OPTSTK	ZEEL	31-Jan-19	380 PE	0	0	0	9.75	5.85	0	0	0	(	0 6-Nov-18								
45205 OPTSTK	ZEEL	31-Jan-19	390 PE	0	0	0	12.4	7.8	0	0	0	(	0 6-Nov-18								
45206 OPTSTK	ZEEL	31-Jan-19	400 PE	0	0	0	15.5	10.15	0	0	0	(	0 6-Nov-18								
45207 OPTSTK	ZEEL	31-Jan-19	410 PE	0	0	0	19.05	12.9	0	0	0	(	0 6-Nov-18								
45208 OPTSTK	ZEEL	31-Jan-19	420 PE	0	0	0	23.1	16.1	0	0	0	C	0 6-Nov-18								
45209 OPTSTK	ZEEL	31-Jan-19	430 PE	0	0	0	27.65	19.85	0	0	0	C	0 6-Nov-18								
45210 OPTSTK	ZEEL	31-Jan-19	440 PE	0	0	0	32.6	24.05	0	0	0	C	0 6-Nov-18								
45211 OPTSTK	ZEEL	31-Jan-19	450 PE	0	0	0	38.05	28.75	0	0	0	C	0 6-Nov-18								
45212 <b>OPTSTK</b>	ZEEL	31-Jan-19	460 PE	0	0	0	43.95	33.95	0	0	0	C	0 6-Nov-18								
45213 OPTSTK	ZEEL	31-Jan-19	470 PE	0	0	0	50.25	39.65	0	0	0	(	0 6-Nov-18	_							
45214 OPTSTK	ZEEL	31-Jan-19	480 PE	0	0	0	56.95	45.75	0	0	0	(	0 6-Nov-18	Fro	mH	uae	e Do	itab	ase		
45215 OPTSTK	ZEEL	31-Jan-19	490 PE	0	0	0	64	52.3	0	0	0	(	0 6-Nov-18	NA (* 1			4 = 0	00 1			
45216 OPTSTK	ZEEL	31-Jan-19	500 PE	0	0	0	71.45	59.25	0	0	0	(	0 6-Nov-18 0 6-Nov-18	Wit	'n ov	∕er ₄	45,0	JU II	nes	ot d	ata
45217 <b>OPTSTK</b>	ZEEL	31-Jan-19	510 PE	0	0	0	79.15	66.6	0	0	0		0 6-Nov-18								
45218 <b>OPTSTK</b>	ZEEL	31-Jan-19	520 PE	0	0	0	87.15	74.25	0	0	0	(	0 6-Nov-18								
45219 OPTSTK	ZEEL	31-Jan-19	530 PE	0	0	0	95.4	82.2	0	0	0	(	0 6-Nov-18								
45220 OPTSTK	ZEEL	31-Jan-19	540 PE	0	0	0	103.85	90.4	0	0	0	(	0 6-Nov-18								
45221 OPTSTK	ZEEL	31-Jan-19	550 PE	0	0	0	112.5	98.85	0	0	0	(	0 6-Nov-18								
45222 <b>OPTSTK</b>	ZEEL	31-Jan-19	560 PE	0	0	0	121.3	107.5	0	0	0	C	0 6-Nov-18								
45223 <b>OPTSTK</b>	ZEEL	31-Jan-19	570 PE	0	0	0	130.3	116.35	0	0	0	(	0 6-Nov-18								
45224 OPTSTK	ZEEL	31-Jan-19	580 PE	0	0	0	139.4	125.35	0	0	0	(	0 6-Nov-18								
45225 <b>OPTSTK</b>	ZEEL	31-Jan-19	590 PE	0	0	0	148.6	134.5	0	0	0	(	0 6-Nov-18								
45226 OPTSTK	ZEEL	31-Jan-19	600 PE	0	0	0	157.9	143.75	0	0	0	C	0 6-Nov-18								
45227 <b>OPTSTK</b>	ZEEL	31-Jan-19	610 PE	0	0	0	167.3	153.1	0	0	0	C	0 6-Nov-18								
45228 <b>OPTSTK</b>	ZEEL	31-Jan-19	620 PE	0	0	0	176.75	162.55	0	0	0	(	0 6-Nov-18								
45229 OPTSTK	ZEEL	31-Jan-19	630 PE	0	0	0	186.3	172.05	0	0	0	(	0 6-Nov-18								
45230																					
45231																					
45232																					
45222																					

# THANK YOU!

For any VBA Requirements
Please contact
<a href="mailto:kashyapvivek86@gmail.com">kashyapvivek86@gmail.com</a>